Ultra-Illumina[™] 3502

UV/Moisture Curable Conformal Coating (Water Resistant) for PCBA

PRODUCT DESCRIPTION

Incure Ultra-Illumina™ 3502 is a UL-compliant, 100% solids UV light curable conformal coating used on PCB assembly. It is designed for use in high volume spray system, does not clog valves as it contains no volatiles and is environmentally-friendly. With full cure, Incure 3502 forms a hard and resilient protective coating thickness of 30 to 150 microns and works as a moisture barrier with excellent adhesion in harsh environments. Permanent fluorescing properties allows for quick in-process and quality inspection of coating coverage. Coated components in shadowed areas are moisture-cured within 72hrs.

UNCURED PROPERTIES

Chemical Type	Urethane Acrylate, 100% Solids after full cure					
Appearance	Slight Yellow Tint, Clear Fluorescing					
Density, g/ml	1.03	1.03 Refractive Index 1.			@20°C	
Flash Point, °C	> 93	Toxicity	Low (Refe	er to MSDS)		
Viscosity, cP (rpm)	20	300	- 400	Spindle	2	
Other viscosities are available upon request. If the viscosity range requested is not our standard offering, this product may be produced with a small lab fee. Email us at: support@uv-incure.com or your nearest local distributor for more information.					D2556	

¹ Viscosity (cP) taken at 25°C - Call to enquiry for other viscosities.

RECOMMENDED UV CURE SCHEDULE (FULL CURE)

Full Cure Exposure Time			UVA	UVB	UVC	UVV
Fixture Time between glass slides mW		mW/cm ²	150	43	5	140
Exposure Time (s)	1.0	mJ/cm ²	150	43	5	140
F200P™ @3.75" Dist	40.0	mW/cm ²	150	43	5	140
Belt Speed (ft/min)	1.5	mJ/cm ²	6,000	1,720	200	5,600
F500™ @3.0" Dist	9.0	mW/cm ²	500	160	15	480
Belt Speed (ft/min)	1.5	mJ/cm ²	4,500	1,440	135	4,320
S20™ Spot (4-Pole LG	i) 0.4" Dist	mW/cm ²	3,000	530	50	3,400
Exposure Time (s)	3.0	mJ/cm ²	9,000	1,590	150	10,200
L9000™ LED Spot @ 0.67" Dist		mW/cm ²	2,800	42	12	102
Exposure Time (s)	3.0	mJ/cm ²	8,400	126	36	306

Cure times on 8mm ø adhesive sample. Belt speeds using C9000-F200Px1AB (Flood) and C9000-F500x1AC (Focused Beam) conveyors for area curing. Please consult IncureLab™ for any other requirements

UV INTENSITY REFERENCE TABLE

Incure UV Curing Lamp Model	⁴ Curing Distance vs UV Intensity						
Spot Curing (Diameter)	0.5" (12.6)	1" (25.4)	1.5" (38)	2" (50.8)	2.5" (63.5)	3" (76.2)	
S20™ ARC (mW/cm²) / (ø mm)	1,400 (3)	1,500 (4)	650 (6)	360 (8)	240 (10)	175 (12)	
L9000™ LED (mW/cm²) / (ø mm)	7,500 (9)	5,000 (10)	2,300 (17)	1,200 (20)	700 (25)	450 (30)	
Flood/Focus Beam (Area)	UV Intensity (mW/cm ²)						
F200™ ARC Flood (6" x 8")	325	280	245	215	190	165	
F400™ ARC Flood (4" x 4")	860	570	440	345	270	215	
F500™ ARC Focused (3" x 5")	1,040	685	530	415	325	260	
L1044-365™ LED Flood (4" x 4")	2,675	2,380	1,900	1,625	1,430	1,280	
L1044-405™ LED Flood (4" x 4")	2,950	2,625	2,150	1,900	1,650	1,450	
4 Curing Distance is defined by the tip of light-guide or base of lamp housing to the bond area. All values are nominal with ±10%							

variation, with LED Flood Static Uniformity at ±78% and Dynamic Uniformity at ±90%. Recommended curing parameters in grey

UV CUBING SCHEDULE FOR THIS PRODUCT

Wavength λ	UVA (320 - 400nm)	UVB (290–320nm)	UVC (290-220nm)	VUV (400-700nm)	Note: This product has been thoroughly tested to cure with F200P™ UV Flood Lamp.
Minimum Intensity	150 mW/cm ²	43 mW/cm ²	5 mW/cm ²		Intensity wavelengths (shaded) are crucial for curing this product. All measurements are made with EIT UV PowerPuck II. If you are unable to fully cure this product for
Total Energy Required	6,000 mJ/cm ²	1,720 mJ/cm ²	200 mJ/cm ²		some reasons, pls email us for assistance with your curing information.

SHELF-LIFE, STORAGE, USE AND HANDLING OF THIS PRODUCT

Shelf-Life of this unopened product is a minimum of ONE (1) year from date of manufacture. Avoid direct exposure of bottle to visible light at all times. Containers should remained covered when not in use. Product should be stored in a dark cool place of 2°C to 20°C. Transfer of product into other packages void all warranties. Users should ensure all bonding surfaces are free of grease, mold release, or any contaminants, as bonding performance will be compromised. All tests for cured bonds should be carried out at ambient temperature. For safe handling of this product, please read Material Safety Data-sheet (MSDS) prior to use. Organic solvents, such as IPA, may be used to wipe away uncured material from surfaces.

EtO and GAMMA STERILIZATION (Not Applicable for this Product)

All Incure medical products are formulated to subject to standard sterilization methods, such as EtO and Gamma Radiation of 25 to 50 kGravs (cumulative). Enhanced moisture and thermal resistance of this product show excellent adhesion and bonding strength after one cycle of steam auto-clave test. Depending on bond design and structure of the application, users should test specific assemblies after subjecting them to sterilisation. Consult Incure Support Team for assistance, if your devices are subjected to more than one sterilization cycles.

NOTE

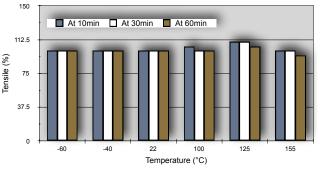
The data contained in this document are furnished for information only. We cannot assume responsibility for the results obtained by others over whose methods we have no control. It is the user's responsibility to determine suitability for the user's purpose of any production methods mentioned herein. INCURE will not be liable for any indirect, special, incidental or consequential loss or damage arising from this INCURE product, regardless of the legal theory asserted. INCURE recommends that each user adequately test its proposed use and application before repetitive use, using this data as a guide.

CURED PROPERTIES

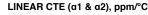
CORED FROFERIES						
Shore Hardness, Durometer		D35 to D45	ASTM 2240			
Linear Shrinkage / Expansion (-ve)		2.16%	ASTM 570			
Water Absorption at 24hrs		0.01%	² ISTM D2566			
Tensile (PSI)	PC-PC / PC-SS	Good / Good	ASTM 638			
* PC-PC / SS-SS / S-S / AL-AL ^ PC Substrate Failure	PC-S / PC-AL	Good / Good	ASTM 638			
Surface After Full Cure		Sleek	² ISTM D189			
Elongation at Break		74%	ASTM 638			
Thermal Range (Britt	leness / Degrades) °C	-55 to 150	² ISTM D366			
Young's Modulus of E	Elasticity, MPa (PSI)	226 (32,800)	3 ASTM 638			
Linear CTE (α1 & α2), ppm/°C	a1=44 , a2=80	² ISTM D696			

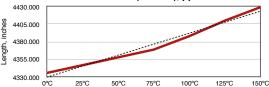
2 ISTM - refers to Incure Standard Test Method

³ ASTM 638 Young's Modulus test speed @5mm/min for rigid and semi-rigid materials, @50mm/min for non-rigid materials, unless otherwise specified.



TENSILE STRENGTH VS TEMPERATURE





SECONDARY HEAT CURE (Not Applicable)

Continuous Oven Bake	Duration
95°C (203°F)	120 mins
110°C (230°F)	60 mins
125°C (257°F)	30 mins

Hartford Square, Box 16 West.	33 Ubi Avenue 3
Suite C-3, New Britain,	Vertex Tower B.
CT 06052, USA	Singapore 4088
Tel: (860) 748 2979	Tel: (65) 6509 36
support@uv-incure.com	www.uv-incure.c

Incure Adhesives Manufacturing Pte Ltd 33 Ubi Avenue 3 #04-23, 68 670 com